JINNESS ES INC. 1ts л С AMES McG & ASSOCIA + onsul

eSTACs Getting Started



- * eSTACs is part of our CPSE Portal website (<u>https://www.cpseportal.com</u>)
- It is a series of screens to facilitate the communication of STAC related information from the district to the County
- * The goal is to eliminate sending paper between from the district to the County (or at least get very close)

Types of information

- * The following information can be sent to the County via eSTACs
 - * Evaluation information (eliminating need for STAC-5)
 - * Service information (eliminating need for STAC-1)
 - * Supporting documentation including
 - * Medicaid Parental Consents
 - * Transportation forms
 - * IEP
 - * Aide / Nurse forms
 - * Birth certificate, passport, adoption papers, legal name change document
 - * More....

Getting started

- * Each district has a login to CPSE Portal
- * That single login can "invite" additional users from their district
- Every individual that logs in for a district should have their own username & password
- * When a person receives an invite, they can then click a link to accept the invitation and create a username and password

Logging in

Home

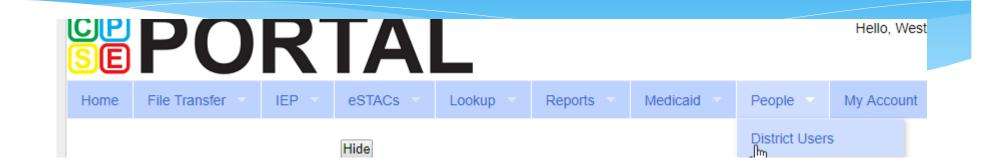
- * Use your browser to navigate to <u>https://www.cpseportal.com</u>
- Enter your User Name and password

Knowledge Base

(Login)

Log In
User Name: timdistrict
Password: 🚥 🤌
Remember me next time.
Log In
Forgot your password?

Inviting New Users



District Users and Invitations

Users	Pe	nding Invitatio	ns			
UserName DemoDistrict		First Name	La	st Name	Email	
		Tim	Frament		tframent@jmcguinness.cor	

Inviting New Users

Invite New Us	er		×
District: De	no District		
First Name	Timothy		
Last Name	Frament		
Email	tim@demodistrict.org		
Confirm Email	tim@demodistrict.org		
			Send Invite

Accepting the Invitation

From: noreply@CPSEPortal.com Sent: Thursday, January 31, 2019 9:56 PM Subject: User Invitation

Timothy Frament,

You have been invited to be associated with the district DEMO DISTRICT in the <u>CPSEPortal</u> system. Please follow the link below to confirm this invitation, and associate yourself with this district.

http://localhost/CPSEPortal/People/Invites/DistrictInvitationResponse.ashx?code=db7d8f7ab79a4ddebd037d9c855e36fc

NOTE: This is an automated email and should not be replied to.

Choosing username and password

- The confirmation page allows the user to choose a username and password
- When the individual enters their choice for a username the screen will display whether that name is available or not

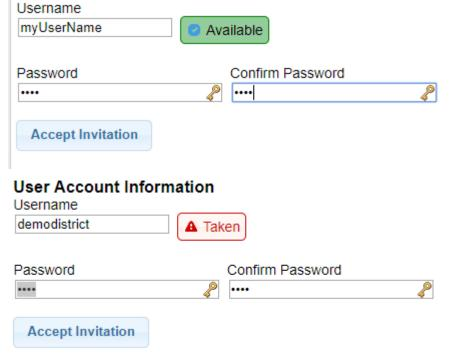
CPSEPortal Invitation

You have been invited to be associated with **V** as a c password and then you may log in to the system. If any of your details

Name Confirmation - Confirm this information is correct. First Name Last Name

Timothy Frament

User Account Information

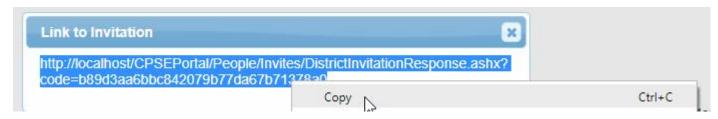


Invitation Issues – user did not get email

Invite New User

- Have use check their spam folder
- Use the Pending Invitations tab to either
 - * Resend link
 - * Copy the link and send with your email

First Name	Last Name	Email	Email Sent			+
Test	User	demo@cpseportal.com	01/31/2019 @ 10:17 PM	rese	end delete	View Lin



Forgotten Passwords

- * User can click "Forgot your password?" on login screen
- Enter their username and click submit
- An email with a new password will be sent to their email address



Password Recovery

Forgot Your Password?	
Enter your User Name to receive your password.	
User Name:	
	Submit

Forgotten Usernames

 Any district user (or County user) can use the district users screen to view all the users and see what their username is

Users Pe		nding Invitatio	ns	
UserName		First Name	Last Name	Email
DemoDistrict timdistrict		Tim	Frament	tframent@jmcguinness.com
		Timothy	Frament	tframent@gmail.com

Invite New User